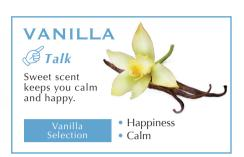
Choose a scent for Cleansing Spa Gel

Allow customers to smell and choose according to their own preference. Explain briefly on the type of scent they have chosen.









Apply Purifying Gel Shampoo & Rinse

<Function>

Pre-wash to remove dirt on scalp and hair, and also excessive fatty acids.

[Estimated Amount] **50 cents coin = 3ml

Short	Medium	Long
3ml	6ml	9ml



Begin from the center, apply on the 7 lines according to the directions shown. Apply pressure to the thumb for better penetration.

★ Please ensure that every part of the scalp is thoroughly applied in order to remove dirt from the scalp.

Adjust the temperature of spa gel in case ustomers do not like the cooling sensation oak the spa gel tube in 40~45°C not water for about 15 minutes.

Adjust according to season and

※ Be careful not to allow

Apply 2 lines on the

hair whorl and behind

the ears, then take a

and rub into the back

and on the nape area.

Place palm close to the head and gently massage by going around in 3 big circles. small amount of spa gel

Repeat the same massage technique for the side and the back too.



Cleansing Massage

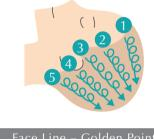
Triggering the scalp with movement helps to remove dirt and unblock pores.



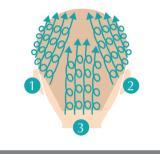
Massage towards the center direction that go against the pores In order to force dirt and sebum out (AA) of the pores, be conscious on the [rotation] and [direction].



Face Line Massage by drawing small circles from the temple to face



Massage by drawing circles that go against the pores from the face line to golden point.



Massage by drawing small circles from the back of the neck to golden point.



Direction for hand Move gently with finger pulps.



Emulsify

Emulsifying the spa gel on the scalp with a warm towel makes rinsing much easier.



Direction for hand

Move gently with finger pulps.

- 1 Fill basin with warm water (45°C) and soak towel.
- 2 Place towel around the face line and press the center while grabbing on both of the sides, and move throughout the scalp in circular motion.
- 3 Once again place towel into warm water (45°C), and repeat the same step for the nape and neck areas.



Rinse

Wash the scalp thoroughly until clean.



Replenish oil to the scalp to keep the scalp moisturized.





Place the treatment on your fingertips, and thinly apply throughout the scalp. Apply the remaining treatment on the hair from the ends to the middle. Rinse thoroughly until clean.

Towel Dry

Use towel to absorb the excess water.





Apply and lightly massage.

10 Finish

Useful Tips Combination with hair care process

Total care can be achieved by combining both hair and scalp care.

